Installation instructions

For set # 7.3121 Front Control Arm Bushing Set 02-09 Nissan 350Z 03-07 Infiniti G35 Coupe RWD




1131 VIA CALLEJON, SAN CLEMENTE, CA 92673

© 2015 Energy Suspension. All rights reserved. May not be reproduced, in any form, or by any means, without the written consent of Energy Suspension.


Important - Please READ: It is recommended that if you are unfamiliar with this type of work that you refer to a qualified service center specializing in this type of work. It is also recommended that if you choose to do this work yourself that a factory service manual be obtained for the proper procedures pertaining to component removal, replacement and proper torque specifications for your vehicle. This instruction set is intended as a guideline for the safe installation of Energy Suspension's polyurethane bushings, once you have removed the factory components from your vehicle. Wheel alignment is almost always disturbed when suspension components are removed or replaced. It is recommended that you have the alignment checked on your vehicle at a qualified alignment shop. Prior to installation, make sure that your vehicle is in top mechanical condition and that there are no suspension or steering related problems. These components have been designed to work only with a vehicle that is in good state of repair. No matter how carefully we design our parts, this is one area we have no control over and cannot be held responsible. The installation of these components may void the factory warranty for your vehicle. Please contact your local dealership for details concerning the factory warranty before installation. Energy Suspension recommends that you thoroughly read over all the installation instructions and check all P/N's and quantities in the Parts List before you start. Call customer service at 949-361-3935 if the parts in your kit do not match this Parts List.


Parts list:


- 2 2824 Front Upper Link (Control Arm) Rear Position
- 2 2825 Front Upper Link (Control Arm) Front Position
- 4 15.10.279.39 Upper Link (Control Arm) Sleeve
- 4 2826 Lower Link (Control Arm) Inner Position
- 2 15.10.617.39 Lower Link (Control Arm) Inner Sleeve
- 2 08P08399 Lower Link (Control Arm) Strut Position, Inner
- 2 08P08400 Lower Link (Control Arm) Strut Position, Outer
- 2 15.10.525.39 Lower Link (Control Arm) Strut Sleeve 4 2829 Compression rod (Radius Arm)
- 2 15.10.616.39 Compression rod (Radius Arm) Sleeve











Installation instructions

For set # 7.3121 Front Control Arm Bushing Set 02-09 Nissan 350Z 03-07 Infiniti G35 Coupe RWD



1131 VIA CALLEJON, SAN CLEMENTE, CA 92673

© 2015 Energy Suspension. All rights reserved. May not be reproduced, in any form, or by any means, without the written consent of Energy Suspension.

